MSU Senior Survey

<i>l</i> lonth				
	Мау	August	December	Respons 15
			answered question	1
			skipped question	
	/			

3. 3. Ethnic Background

		Response Percent	Response Count
White		85.7%	12
Black/African-American		7.1%	1
Asian		0.0%	0
Hispanic/Latino		0.0%	0
American Indian/Alaskan Native		0.0%	0
Native Hawaiian/Other Pacific Islander		0.0%	0
Two or more races		7.1%	1
	answer	ed question	14
	skipp	ed question	1

4. 4. Are you a U.S. citizen?

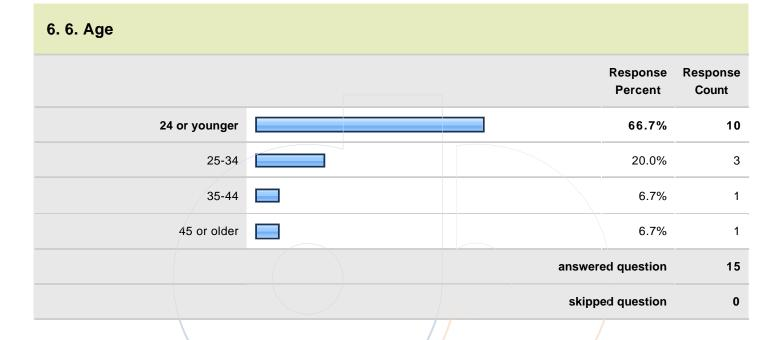
Respons Percen	
Yes 93.3	% 14
No 6.7	% 1
answered question	n 15
skipped question	on 0

5. 5. What is your residency classification at MSU?


			Response Percent	Response Count
In-state			86.7%	13
Out-of-state			13.3%	2
International			0.0%	0
		an	swered question	15
		•	skipped question	0




5. 5. What is your residency classification at MSU? answered question 15 skipped question 0



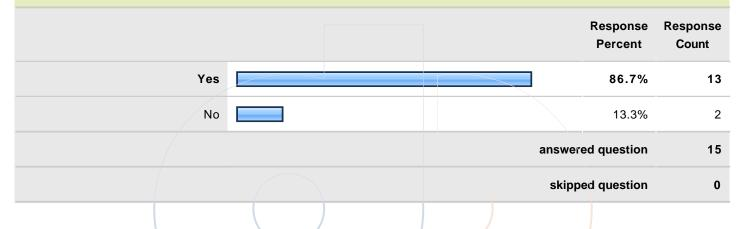
7. 7. Has either of your parents received a bachelor's deg	gree?	
	Response Percent	Response Count
Yes	26.7%	4
No	73.3%	11
	answered question	15
	skipped question	0






13. 13. In which Residential College are you a member?	
answered question	15
skipped question	0

14. 14. Have you ever received any type of Financial Aid while at MSU? (scholarships, grants, work-study, etc.)




15. 15. How many years will it take you to complete your degree from the point of your initial enrollment in college (including any time at a previous institution)?


	Response Percent	Response Count
Two	0.0%	0
Three	6.7%	1
Four	33.3%	5
Five	26.7%	4
Six	6.7%	1
More than six	26.7%	4
	answered question	15
	skipped question	0

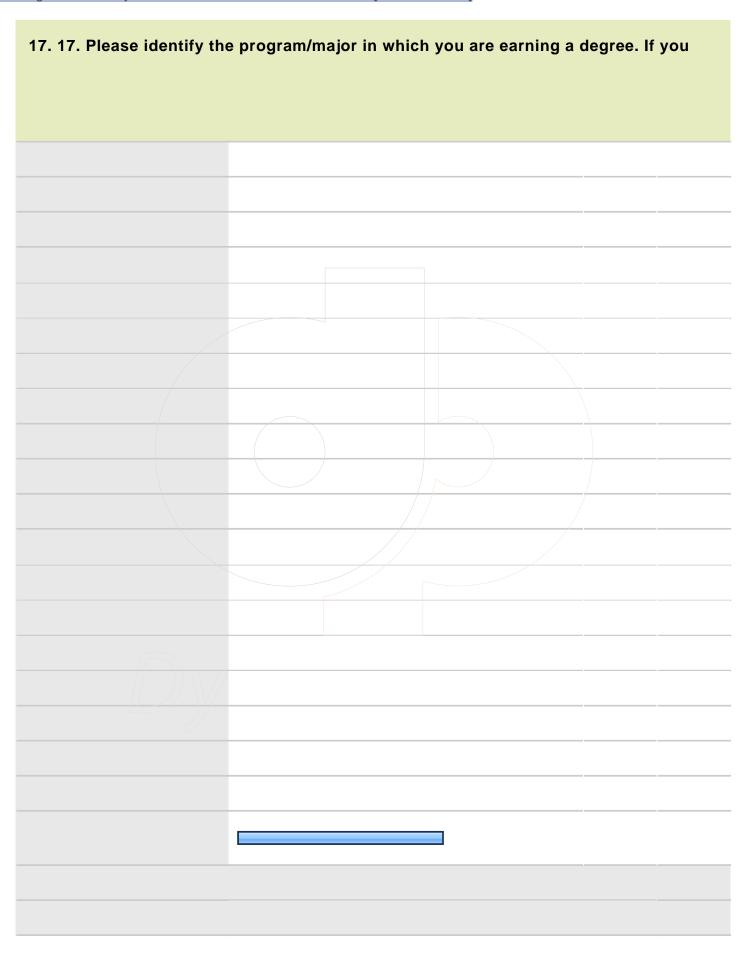


17. 17. Please identify the program/major in which you are earning a degree. If you have a double major, check both of your majors. (Note: Liberal Arts and Integrated Studies Students, check Liberal Arts or Integrated Studies. Do not check your field of study as a major.)

			Response Percent	Response Count
Accounting			0.0%	0
Advertising			0.0%	0
Agricultural Science & Technology (associate's)			0.0%	0
Agricultural Science (bachelor's)			0.0%	0
Animal Technology/Animal-Equine			0.0%	0
Animal Technology/Vet Tech, Pre-Vet			0.0%	0
Applied Physics			0.0%	0
Art			0.0%	0
Athletic Training			0.0%	0
Biology			0.0%	0
Business Administration (associate's)			0.0%	0
Business Administration (bachelor's)			6.7%	1
Career & Technical Education (associate's)			0.0%	0
Career & Technical Education (bachelor's)			0.0%	0
Chemistry			0.0%	0
Civil Engineering Technology (associate's)			0.0%	0
		answer	ed question	15
		skipp	ed question	0









17. 17. Please identify the program/major in which you are earning a degree. If you have a double major, check both of your majors. (Note: Liberal Arts and Integrated Studies Students, check Liberal Arts or Integrated Studies. Do not check your field of study as a major.)

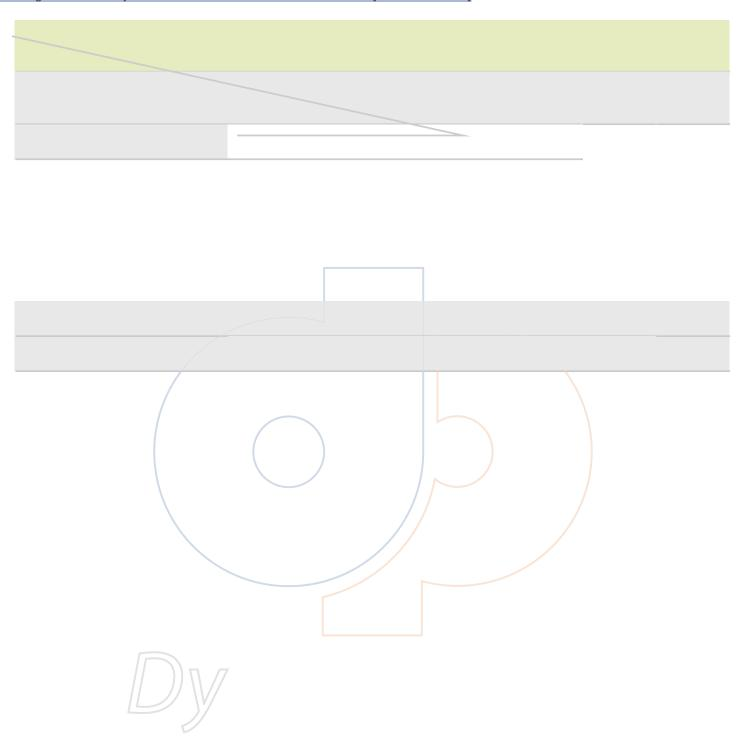
Television Production	0.0%	0
Theatre	0.0%	0
Wildlife & Conservation Biology	0.0%	0
	answered question	15
	skipped question	0

18. 20. What is the highest degree you eventually hope to receive?

	Response F Percent	Response Count
Associate	0.0%	0
Baccalaureate	73.3%	11
Graduate	20.0%	3
Professional	6.7%	1
	answered question	15
	skipped question	0







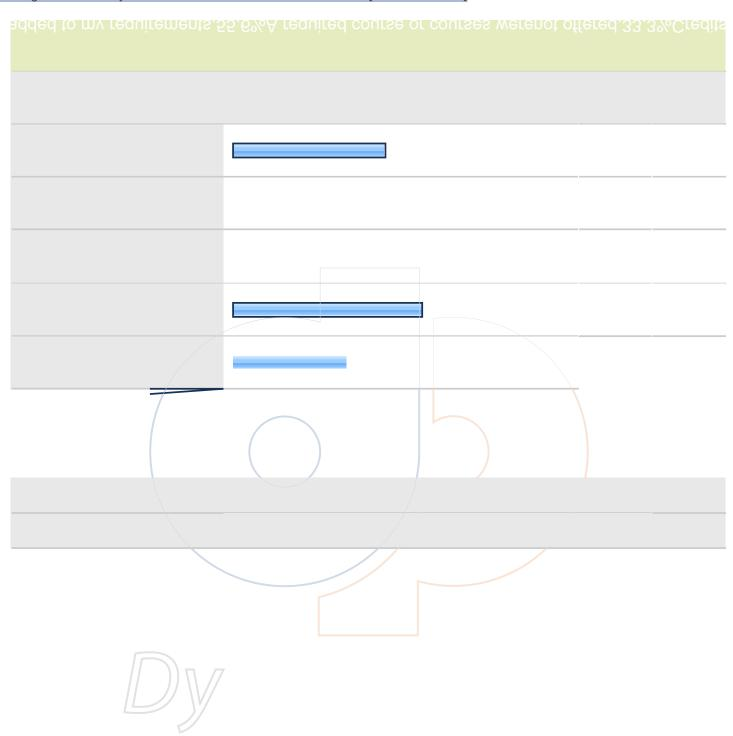
24. 26. Did you take any	online courses while at Murra	y State?
--------------------------	-------------------------------	----------

	Response Percent	Response Count
Yes	86.7%	13
No	13.3%	2
	answered question	15
	skipped question	0

25. 27. Did it take you an extra semester or more to complete degree requirements at Murray State?

	Response Percent	Response Count
Yes	60.0%	9
No	40.0%	6
	answered question	15
	skipped question	0





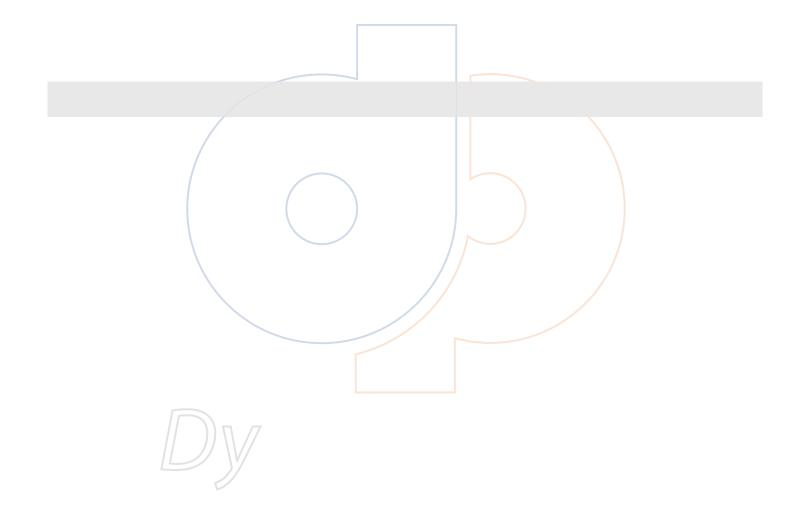
26. 28. Why did it take you an extra semester or more? answered question 9 skipped question 6

27. 29. Did you have trouble getting any course(s) you needed while at Murray State?

		Response Percent	Response Count
Yes		33.3%	5
No		66.7%	10
	answe	red question	15
	skip	ped question	0

28. 30. Why did you have trouble getting the course?

	Response Percent	Response Count
The course was not offered the semester I needed it.	80.0%	4
The course was not offered at hours convenient to my work schedule.	0.0%	0
The course was not offered at hours suitable for my school schedule.	20.0%	1
All course sections were closed.	0.0%	0
I was unaware of the prerequisites for the course.	0.0%	0
	answered question	5
	skipped question	10




31. 33. Which statement best describes your experience with academic advising in your major/area?

	Response Percent	Response Count
Cannot judge; I did not make use of the opportunity.	0.0%	0
I was satisfied with information my adviser provided.	80.0%	12
Advice was inaccurate, incomplete, or misleading.	13.3%	2
My adviser was not available.	6.7%	1
	answered question	15
	skipped question	0





31. 33. Which statement best describes your experience with academic advising in your major/area?

answered question



satisfied. satisfied. satisfied.	each of these items, in	ndicate the extent to which you were



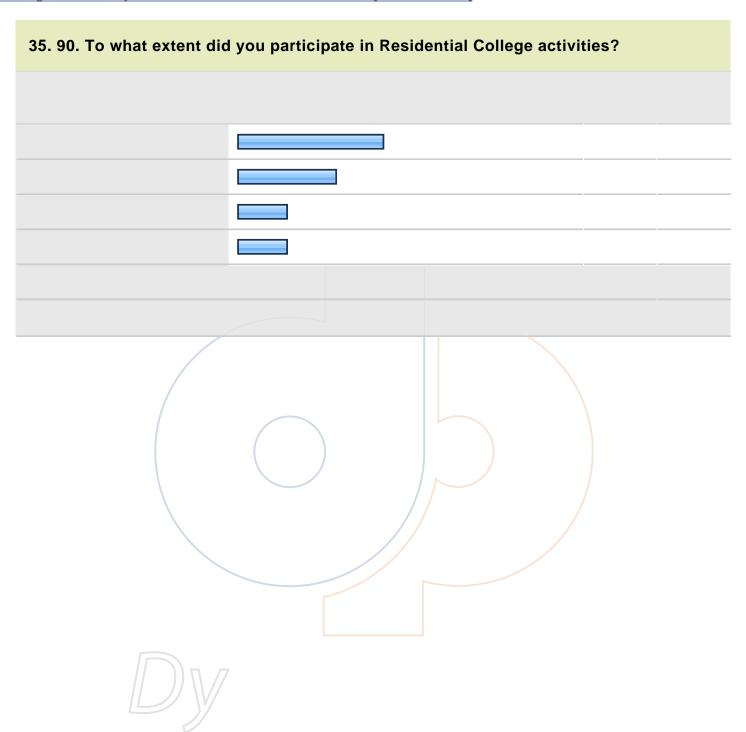


68. International student support services	6.7% (1)	20.0% (3)	0.0% (0)	0.0% (0)	73.3% (11)	3.25	
69. Internet and wireless access for study and research needs	21.4% (3)	42.9% (6)	14.3% (2)	0.0% (0)	21.4%	3.09	
70. Intramural Sports and Recreation	14.3% (2)	35.7% (5)	0.0% (0)	0.0% (0)	50.0% (7)	3.29	
71. LGBT programs	0.0% (0)	7.1% (1)	0.0% (0)	0.0% (0)	92.9% (13)	3.00	
72. Lowry Center/Developmental courses and tutoring	0.0% (0)						

34. Questions 56-89For each of these services, activities or programs that you used, please indicate the extent to which you were satisfied that they met your needs. For those that you did not use, mark the "Did Not Use" option.

enter	0.0% (0)	7.1% (1)	0.0% (0)	0.0% (0)	(5) 92.9% (13) answered (3.00 question	14 15
enter			0.0% (0)		92.9%	3.00	14
	(3)	(0)			(5)		
enter	21.4%	42.9%	0.0% (0)	0.0% (0)	35.7%	3.33	14
vices	0.0% (0)	14.3% (2)	0.0% (0)	0.0% (0)	85.7% (12)	3.00	14
vices	0.0% (0)	7.1% (1)	7.1% (1)	7.1% (1)	78.6% (11)	2.00	14
enter	7.1% (1)	28.6% (4)	7.1% (1)	0.0% (0)	57.1% (8)	3.00	14
vices SSS)	0.0% (0)	14.3% (2)	14.3% (2)	0.0% (0)	71.4% (10)	2.50	14
uests	0.0% (0)	57.1% (8)	14.3% (2)	0.0% (0)	28.6% (4)	2.80	14
vices SDS)	0.0% (0)	7.1% (1)	7.1% (1)	0.0% (0)	85.7% (12)	2.50	14
,	sDS) uests vices sSS) enter	SDS) 0.0% (0) uests 0.0% (0) vices SSS) 0.0% (0) enter 7.1% (1) vices 0.0% (0)	SDS) 0.0% (0) 7.1% (1) uests 0.0% (0) 57.1% (8) vices SSS) 0.0% (0) 14.3% (2) enter 7.1% (1) 28.6% (4) vices 0.0% (0) 7.1% (1)	SDS) 0.0% (0) 7.1% (1) 7.1% (1) uests 0.0% (0) 57.1% (8) 14.3% (2) vices SSS) 0.0% (0) 14.3% (2) 14.3% (2) enter 7.1% (1) 28.6% (4) 7.1% (1) vices 0.0% (0) 7.1% (1) 7.1% (1)	SDS) 0.0% (0) 7.1% (1) 7.1% (1) 0.0% (0) uests 0.0% (0) 57.1% (1) 14.3% (2) 0.0% (0) vices SSS) 0.0% (0) 14.3% (2) 14.3% (2) 0.0% (0) enter 7.1% (1) 28.6% (4) 7.1% (1) 0.0% (0) vices 0.0% (0) 7.1% (1) 7.1% (1) 7.1% (1)	SDS) 0.0% (0) 7.1% (1) 7.1% (1) 0.0% (0) (12) uests 0.0% (0) 57.1% (8) 14.3% (2) 0.0% (0) 28.6% (4) vices SSS) 0.0% (0) 14.3% (2) 14.3% (2) 0.0% (0) 71.4% (10) enter 7.1% (1) 28.6% (4) 7.1% (1) 0.0% (0) 57.1% (8) vices 0.0% (0) 7.1% (1) 7.1% (1) 7.1% (1) 78.6% (11)	SDS) 0.0% (0) 7.1% (1) 7.1% (1) 0.0% (0) (12) 2.50 uests 0.0% (0) 57.1% (14.3% (2) 0.0% (0) 28.6% (4) 2.80 vices SSS) 0.0% (0) 14.3% (2) 14.3% (2) 0.0% (0) 71.4% (10) 2.50 enter 7.1% (1) 28.6% (4) 7.1% (1) 0.0% (0) 57.1% (8) 3.00 vices 0.0% (0) 7.1% (1) 7.1% (1) 7.1% (1) 78.6% (11) 2.00






35. 90. To what extent did you participate in Residential College activities? answered question 14 skipped question 1

36. 91. Which phrase best describes your opinion of Residential Colleges?

		Response Percent	Response Count
Not familiar with Residential Colleges		28.6%	4
Very positive		21.4%	3
Positive		28.6%	4
Negative		14.3%	2
Very negative		7.1%	1
	answer	d question	14
	skipp	ed question	1


37. 92. When you graduate how many times will you have studied abroad during your university career?

	Response Percent	Response Count
None	92.9%	13
One	7.1%	1
Two	0.0%	0
Three or more	0.0%	0
	answered question	14
	skipped question	1



38. Questions 93-102 The University has formulated ten desired "Characteristics of the Murray State University Graduate." Please indicate how effective your MSU experience was in enhancing your abilities in each area.

				skinner	I question	3
				answered	question	12
102. Value intellectual pursuit and continuous learning in a changing world.	8.3% (1)	75.0% (9)	16.7% (2)	0.0% (0)	2.92	12
101. Demonstrate mastery of a chosen field of study;	8.3% (1)	66.7% (8)	25.0% (3)	0.0% (0)	2.83	12
100. Understand the importance of the behaviors necessary to maintain a healthy lifestyle;	0.0% (0)	75.0% (9)	25.0% (3)	0.0% (0)	2.75	12






39. 103. What do you expect to do after you graduate?	
answered question	13
skipped question	2

40. 104. If you are already employed, how closely related is your job to your field of study?


			Response Percent	Response Count
Extremely close			15.4%	2
Somewhat close			15.4%	2
Somewhat different			0.0%	0
Extremely different			7.7%	1
I cannot determine			7.7%	1
Does not apply			53.8%	7
		answei	ed question	13
		skipp	ed question	2



		Response Percent	Response
		ed question	1
	skipp	ed question	;



44. Feedback:	
	Response Count
	2
answered question	2
skipped question	13




45. 17. Please identify the program/major in which you are earning a degree. If you have a double major, check both of your majors. (Note: Liberal Arts and Integrated Studies Students, check Liberal Arts or Integrated Studies. Do not check your field of study as a major.)

		answered	Response Percent	Response Count
Accounting Accounting				
		/		
		answer	ed question	0
		skipp	ed question	15

Career & Technical Education (associate's)		0.0%	0
Career & Technical Education			
(bachelor's)		0.0%	0
Criminal Justice		0.0%	0
Elementary School Education		0.0%	0
Health & Physical Education		0.0%	0
Interdisciplinary Early Childhood		0.0%	0
Education		0.078	
Learning & Behavior Disorders		0.0%	0
Middle School Education		0.0%	
		/	
	<u>/ </u>	 	

45. 17. Please identify the program/major in which you are earning a degree. If you have a double major, check both of your majors. (Note: Liberal Arts and Integrated Studies Students, check Liberal Arts or Integrated Studies. Do not check your field of study as a major.)

Sociology	0.0%	0
History	0.0%	0
Liberal Arts	0.0%	0
French	0.0%	0
German	0.0%	0
Japanese	0.0%	0
Spanish	0.0%	0
Music	0.0%	0
Music Business	0.0%	0
Psychology	0.0%	0
Theatre	0.0%	0
Biology	0.0%	0
Wildlife & Conservation Biology	0.0%	0
	answered question	0
	skipped question	15



45. 17. Please identify the program/major in which you are earning a degree. If you have a double major, check both of your majors. (Note: Liberal Arts and Integrated Studies Students, check Liberal Arts or Integrated Studies. Do not check your field of study as a major.)

Integrated Studies (BIS)	0.0%	0
General Studies (associate's)	0.0%	0
	answered question	0
	skipped question	15

